# **Capital Securities Corporation Institutional Investor Conference**



September 2020



### **Disclaimer**

The information (except numbers in financial statements) contained within the document has not been audited or reviewed by any accountant or independent third party. Capital Securities Corporation (the Company) makes no guarantee or warranties as to the accuracy, completeness or correctness of the information. The document may contain forward-looking statements, including but not limited to all statements that address activities, events or developments that the Company expects or anticipates to occur in the future, which are made according to the projection of future operation and various political, economic and market factors beyond the Company's control. Therefore, the actual results may differ materially from those contained in the forward-looking statements. This document is provided as of the date herein and will not be updated to reflect any changes hereafter. This document is not and cannot be construed as an offer to purchase or sell securities or other financial products or solicitation of an offer. The Company, its affiliates and their representatives shall not be responsible or liable for any loss or damages arising from use of this document or the information contained in this document. In addition, the copyright of this document belongs to the Company. This document must not be copied, reproduced, distributed or passed to others at any time, in whole or in part, without the prior written consent of the Company.



#### **Presentation outline**

# Company profile

- Basic information
- Non-operating

investments

## Operation overview

- Financial statements
- Operational results

## Prospect and outlook

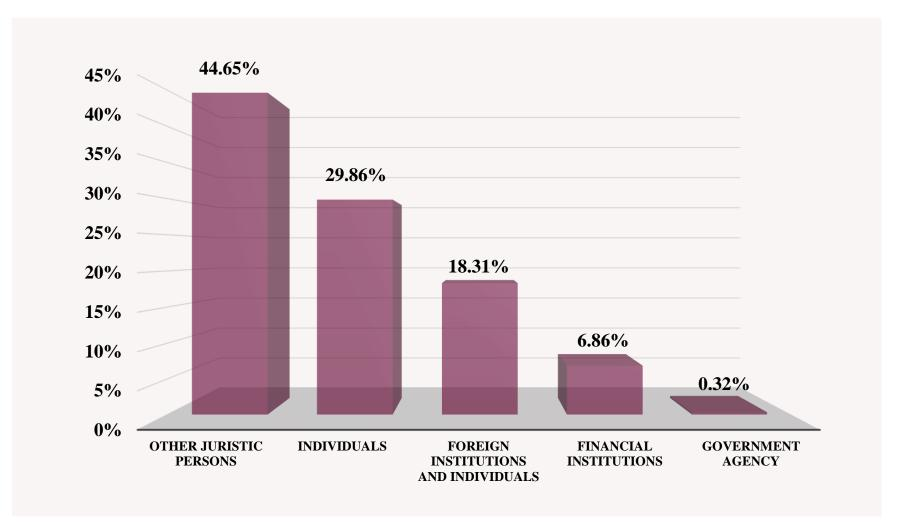
- Operational plan
- List of awards







#### **Shareholder structure**



Data as of April 24, 2020





#### **Basic information**



**♣** Stock code: 6005

**♣** Paid-in capital: NTD21.709bn

**4** Number of branches in Taiwan: 53

**♣** Number of employees: 1,876

FEB20 Paid-in capital of NTD21.709bn

Listed on TPEx in 1995 Paid-in capital of NTD4.08bn

Listed on TWSE in 2005 Paid-in capital of NTD13.64bn

Established in 1988 Paid-in capital of NTD300mn

Data as of June 30, 2020



#### **Deployment in Asia**

#### Chengdu

TEL: 86 28 6555 2888

FAX: 86 28 6555 2999

Add: Room 408-410, 4F, Poly

Center Tower C, No. 1, Jinxiu

Road, Wuhou District, Chengdu,

Sichuan P.R. China



#### Shanghai

TEL: 86 21 5888 7188

FAX: 86 21 5888 2929

Add: 18F, New Shanghai

Int'l Tower, No. 360, Pu Dong

Nan Road, Pudong New Area, Shanghai, China



#### omprehensive deployment in Greater China

Shanghai

**Hong Kong** 

Chengdu

**Taipei** 

#### Headquarters in Taipei

TEL: 886 2 8789 8888

FAX: 886 2 8712 1219

Add: 11F, No. 156, Sec. 3,

Minsheng E. Rd., Songshan

Dist., Taipei City 105, Taiwan,

#### **Hong Kong**

TEL: 852 2530 9966 FAX: 852 2104 6006

Add: Unit 3204-07, 32F, Cosco/

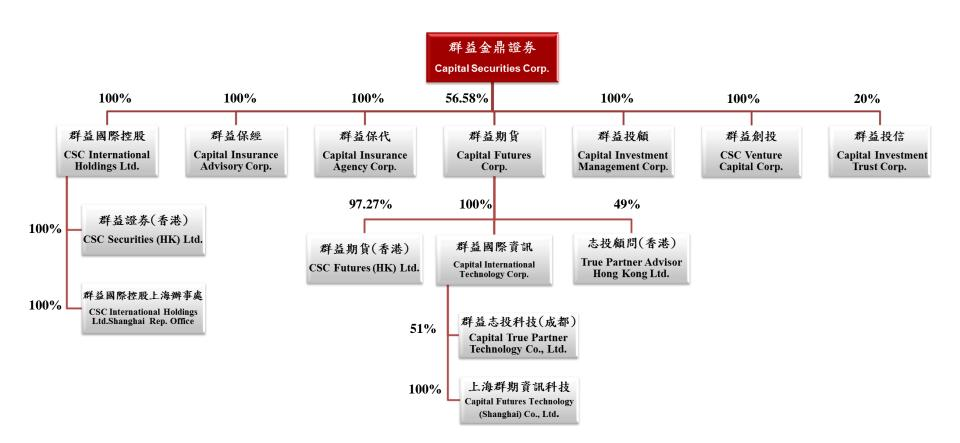
Tower, 183 Queen's Road Central,

Hong Kong





#### **Non-operating investments**





### Non-operating investments (continued)

Unit: 1000

Region	Name	Currency	Paid-in capital	Book value as of JUN 30, 2020	Net income or loss for JAN~JUN20	Book value as of AUG 31, 2020	Net income or loss for JAN~AUG20
	Capital Futures Corp.	NTD	2,104,376	6,081,181	308,770	6,211,444	443,057
	Capital Investment Management Corp.	NTD	70,000	84,084	(8,361)	81,335	(11,110)
	Capital Insurance Advisory Corp.	NTD	5,000	42,961	17,100	47,308	21,448
Taiwan	Capital Insurance Agency Corp.	NTD	7,400	40,366	959	40,600	1,194
	Capital International Technology Corp.	NTD	50,000	43,287	1,585	44,121	1,902
	CSC Venture Capital Corp.	NTD	1,000,000	826,065	(3,155)	820,016	(1,969)
	Capital Investment Trust Corp.	NTD	1,653,375	3,699,904	356,335	3,845,244	501,675
	CSC Futures (HK) Ltd.	HKD	220,000	248,702	(4,376)	250,335	(2,743)
Hong Kong	CSC Securities (HK) Ltd.	HKD	128,000	166,936	234	169,525	2,823
	True Partner Advisor Hong Kong Ltd.	HKD	500	10,369	972	10,198	801
	Capital True Partner Technology Co., Ltd	CNY	1,000	1,604	697	1,689	782
China	Capital Futures Technology (Shanghai) Co., Ltd.	CNY	4,000	4,050	(107)	3,994	(163)
	CSC International Holdings Ltd. Shanghai Rep. Office	N/A	N/A	N/A	N/A	N/A	N/A
BVI	CSC International Holdings Ltd.	USD	45,000	53,395	(343)	53,605	(134)

 $Note: JAN \sim JUN20 \ figures \ of \ Capital \ Insurance \ Advisory \ Corp. \ and \ Capital \ Insurance \ Agency \ were \ unaudited; other \ figures \ were \ audited \ by \ CPA;$ 

JAN~AUG20 figures were unaudited



#### Organizational structure





## Operation overview

Operation overview



### Financial data over the past three years

					(NTD'000)
Item	2017	2018	2019	JAN~JUN20	JAN~AUG20
Consolidated net income before tax	3,503,637	2,326,530	3,228,097	1,019,780	2,341,492
Consolidated net income	3,215,395	1,777,510	2,829,234	794,422	2,026,871
Net income attributable to shareholders of the parent company	2,893,600	1,408,865	2,566,823	658,534	1,832,305
EPS (NTD)	1.25	0.61	1.11	0.30	0.84

Note: 2017~2019 and JAN~JUN20 figures were audited by CPA; JAN~AUG20 figures were unaudited



#### **Consolidated** balance sheet (summary)

(NTD'000)

		,
Item	Jun 30, 2019	Jun 30, 2020
Current assets	110,331,995	138,163,820
Non-current assets	16,941,318	16,603,821
Total assets	127,273,313	154,767,641
Current liabilities	88,958,333	116,854,623
Non-current liabilities	2,346,596	2,185,171
Total liabilities	91,304,929	119,039,794
Capital stock	23,209,081	21,709,081
Capital surplus	2,852,299	2,743,205
Retained earnings	6,238,472	6,879,207
Other equity interests	1,555,808	1,726,879
Equity attributable to shareholders of the parent company	33,855,660	33,058,372
Non-controlling interests	2,112,724	2,669,475
Total equity	35,968,384	35,727,847
Note: Figures were audited by CPA		Capital Care

### Consolidated comprehensive income statement (summary)

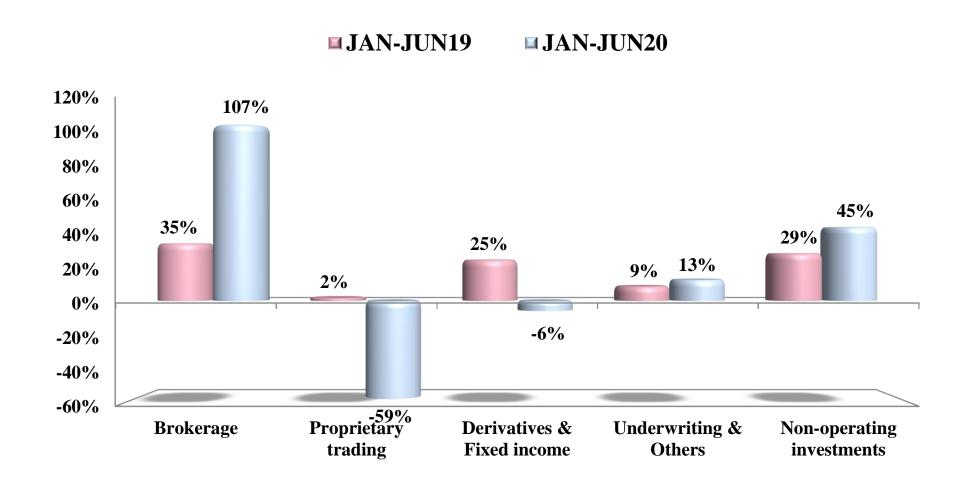
		(NTD'000)
Item	JAN~JUN19	JAN~JUN20
Revenue	3,431,833	3,457,747
Operating expenses and costs	2,784,017	3,045,570
Operating income	647,816	412,177
Other income and expenses	652,311	607,603
Net income before tax	1,300,127	1,019,780
Income tax expense	201,942	225,358
Net income	1,098,185	794,422
Other comprehensive income	856,517	175,747
Total comprehensive income	1,954,702	970,169
Net income attributable to shareholders of the parent company	962,578	658,534
EPS (NTD)	0.41	0.30

Note: Figures were audited by CPA

(NITD2000)



### Earnings breakdown by major business





### **AUG20** operating results

Unit: NTD'000

Entity	AUG20	JAN~AUG20
Net income before tax	550,623	2,025,539
Net income	516,429	1,832,305
EPS (NTD)	0.24	0.84

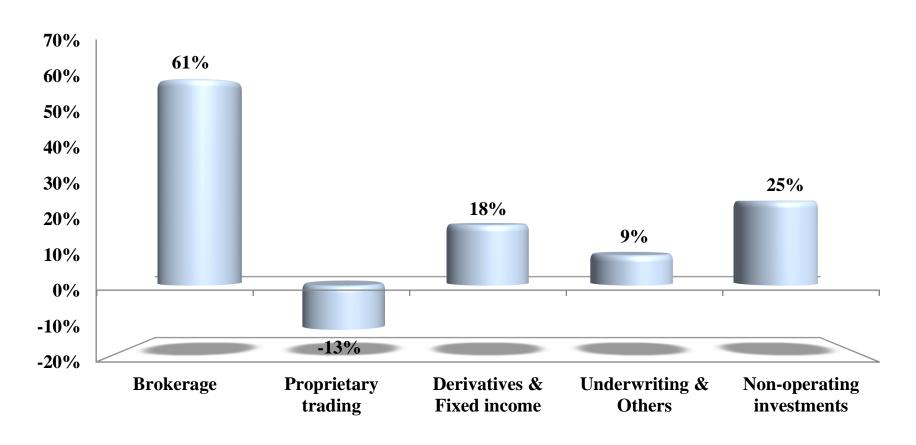
Consolidated	AUG20	JAN~AUG20
Net income before tax	581,058	2,341,492
Net income	535,793	2,026,871

W Unaudited



## AUG20 earnings breakdown by major business





W Unaudited



## Business performance and market ranking

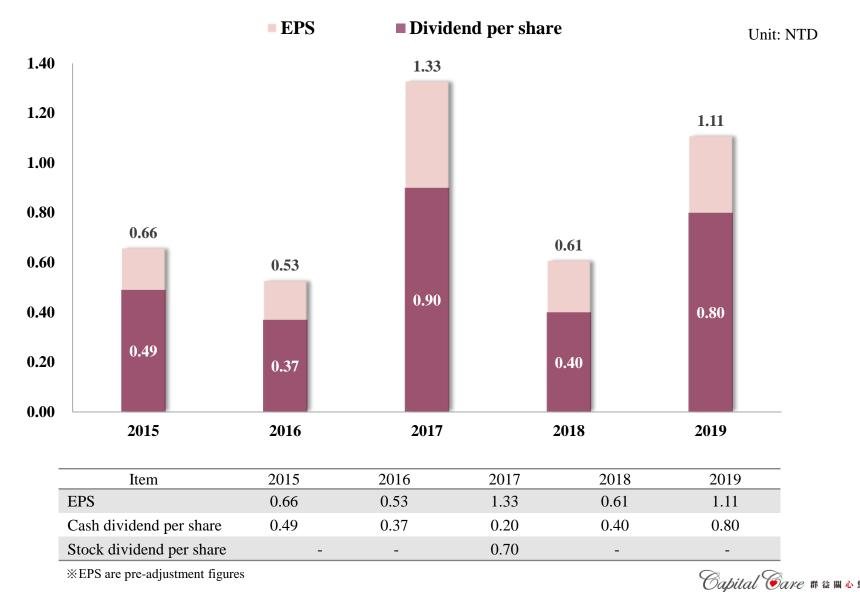
Item	Figures in JAN~JUN20	Market ranking in JAN~JUN20
Market share in brokerage	3.98%	6
Market share in margin financing	5.89%	4
Trust business-AUM	NTD13.663bn	5
Number of underwritten (as lead underwriter)	3	6
Number of warrants issued	2,080	3
Value of warrants issued	NTD21.78bn	3
Number of NTD corporate bond underwritten (as lead underwriter)	6	3
Value of NTD corporate bonds underwritten	NTD25.47bn	4
Number of clients in stock registrar and transfer service	363	3

**17** 



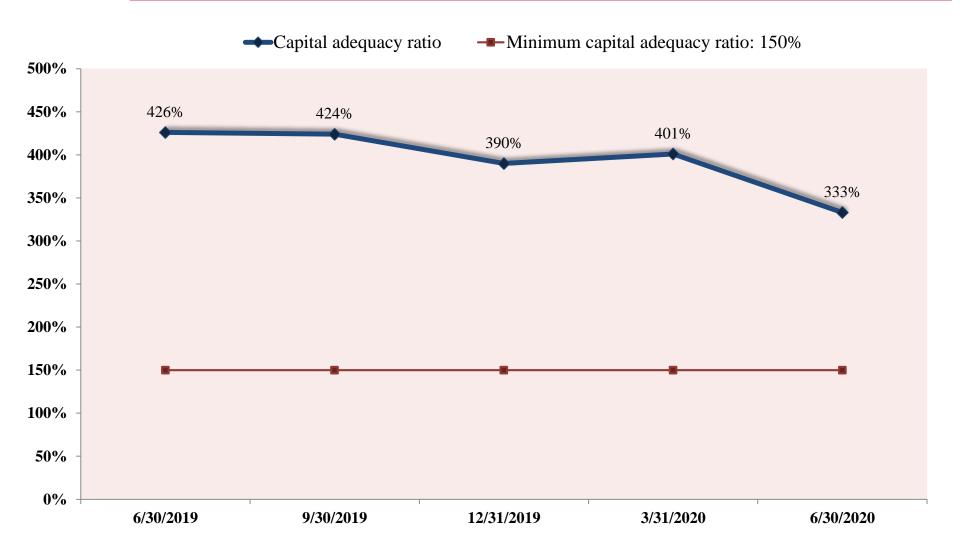


#### **Dividend** payout





### Capital adequacy ratio





#### **Ratings**

### 2020 Fitch Ratings

- Long-term Issuer Default Rating (IDR) BBB-
- National Long-term Rating A(twn)
- National Short-term Rating F1(twn)



## Prospect and outlook

Prospect and outlook



### **Business philosophy**

#### **Our vision**

• To create long-term and rewarding partnerships with our clients by offering high value-added financial services which exceed client expectations

#### Our belief

• The Capital Group in Chinese means "benefit for many" which embodies our commitment to public interests and contribution to the capital market



### **Business development plans**

- 1. Continuously promote customer ledger business to increase sources of interest income, manage clients' cash flows and boost wealth management business.
- 2. Maximize channel value, implement client tiering, continuously develop professional investors, elevate self-design capability of wealth management products and provide customized products depending on customers' attributes to become their top pick in wealth management and steadily increase clients' asset management scale.
- 3. Strengthen the service contents for clients and accelerate the service speed in response to continuous trading system.
- 4. Expand the scale of sub-brokerage business and prepare for sub-brokerage margin trading business.
- 5. Advance businesses of investment banking and corporate finance to cooperate with CSC Venture Capital and seize the business opportunities in private equity.
- 6. Trade stocks in accordance with research resources to avoid resource dispersion and accumulate outperforming stocks with high dividend yields to steadily generate profits in the long run.
- 7. Pay attention to rate changes of NTD and foreign currencies to opportunistically adjust the proportion of bond assets and steadily generate profits and interest income.
- 8. Maintain leadership in the warrant market and issue diverse derivatives for profit diversification.
- 9. Centralize the clearing process, optimize operating procedures and enhance operational risk control.
- 10. Enhance coordination and create synergies among affiliates such as Capital Futures, Capital Investment Trust, CSC Venture Capital, Capital Investment Management and Capital Insurance Agency.





#### List of awards

#### Capital Securities

- •AUG20: received the "Best Client Satisfaction Award", the "Best Risk Control Award" and the "Best Marketing Innovation Award" in the Evaluation on Wealth Management Securities held by Business Today Magazine
- •MAR20: received the "Best Client Referral Award", the "Best Digital Finance Award" and the "Best Charity Promotion Award" in the 2020 Wealth Management Award
- •FEB20: awarded No.3 in the "Warrant Sales Award" and No.5 in the "Warrant Issuance Award" by Taiwan Stock Exchange at the "2019 Trading Incentives for Warrant Issuer and Securities Broker"
- •DEC19: received the "Best Digital Innovation Award" from Excellence Magazine in the 2019 Securities Evaluation for non-FHC securities firms
- •NOV19: received the "Corporate Social Responsibility Award" in the 15th Golden Goblet Award
- •OCT19: awarded No.1 in the "API Promotion Award" by TWSE in the Electronic Order Competition
- •AUG19: selected as the top happiness enterprise in the "investment and wealth management" field in "2019 happiness enterprise election—service sector" held by 1111 Job Bank

#### Capital Futures

- •AUG20: awarded No.3 in the "Futures Trading Volume Diamond Award" by Taiwan Futures Exchange at the 6th Diamond Award
- •DEC19: received the "Best Stocks and Futures Award" from Excellence Magazine in the 2019 Securities Evaluation for non-FHC securities firms
- •AUG19: selected as the top happiness enterprise in the "investment and wealth management" field in "2019 happiness enterprise election—service sector" held by 1111 Job Bank

#### Shanghai Rep. Office

- •APR20: received 1 nomination in the "Top 100 Analysts" of the 1Q20 "Top Analysts Award" held by East Money
- •JAN20: received several awards in the 2019 "Top Analysists" held by East Money, including 3 nominations in the "Top 100 Analysts" and No.1 in the "Top Analysts for the Banking Sector"
- •NOV19: received several awards in the 2019 Caijing Investoday Awards, including No. 1 in the "Most Accurate Analyst in Estimating Earnings of the Food and Beverage Sector" and No.1 in the "Most Accurate Analyst in Estimating Earnings of the Banking Sector"

24





## Recognized for sustainable development and corporate governance

Selected as a constituent of FTSE4Good TIP Taiwan ESG Index

Selected as a constituent of FTSE4Good Emerging Index

Selected as a constituent of TWSE RA Taiwan Employment Creation 99 Index

Selected as a constituent of TWSE Corporate Governance 100 Index

Ranked among the top 6%~20% in the 2019 Corporate Governance Evaluation

25



### **CSR** programs and achievements

- Held blood donation event "Love from Capital for Charity" to deliver happiness to all corners of the society.
- Cooperated with New Taipei City Blind Welfare Association and provide weekly massage service for employees.
- Promoted "Capital Securities Love Reading Program" to care for rural education with employees volunteering in story book pairreading and city tours.
- To promote rural education in Taiwan and close the gap between rural and urban resources, Capital Securities adopted and made donations to rural elementary schools.

## Capital Care







2020.07 Press conference of Capital Securities' blood donation event











2020.08 Received the "Best Client Satisfaction Award", the "Best Risk Control Award" and the "Best Marketing Innovation Award" in the Evaluation on Wealth Management Securities held by Business Today Magazine Capital Care 群会 關心 您





2020.07 At 2H20 Investment Seminar, Capital Securities provided analyses on the global economic outlook and 2H20 investment trends in Taiwan's stock market.





2020.07 Employees participated Capital Securities' 13th blood donation event







2020.06 Capital Securities promoted wealth management education in rural areas and gave away books to the graduates of Da Cheng Elementary School.

Capital Tare #益關心您



## Thank you